

Azaphosphatranes as Structurally Tunable Organocatalysts for Carbonate Synthesis from CO₂ and Epoxides

Bastien Chatelet,[†] Lionel Joucla,[†] Jean-Pierre Dutasta,[†] Alexandre Martinez,^{*,†} Kai C. Szeto,[‡] and Véronique Dufaud^{*,‡}

[†]École Normale Supérieure de Lyon, CNRS, Université de Lyon, Laboratoire de Chimie, 46 allée d'Italie, 69364 Lyon, France [‡]Université de Lyon, Laboratoire de Chimie, Catalyse, Polymère, Procédés (C2P2), CNRS, Université Claude Bernard Lyon1, CPE Lyon, 43 Bd du 11 Novembre 1918, 69616 Villeurbanne Cedex, France

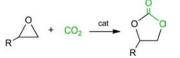
Supporting Information

ABSTRACT: Three azaphosphatranes were used as organocatalysts for the synthesis of cyclic carbonates from CO_2 and epoxides. They proved to be efficient single-component, metal-free catalysts for the reaction of simple or activated epoxides (styrene oxide, epichlorohydrin, glycidyl methyl ether) with CO_2 under mild reaction conditions, displaying high stability and productivity over several days of reaction. Substitution patterns on the catalyst were shown to affect activity and stability. Kinetic analysis allowed investigation of the reaction mechanism.

The development of catalytic processes for utilization of \mathbf{L} carbon dioxide (CO₂), a global-warming gas, is of growing interest for carbon management and sustainable development.^{1,2} Carbon dioxide is a potentially inexpensive and abundant renewable C1 building block and is recognized to be environmentally benign (nontoxic, noncorrosive and nonflammable). In this regard, the efficient transformation of CO₂ under mild conditions into useful chemical compounds is very attractive from both an industrial and an academic viewpoint.³⁻⁶ CO₂ is thermodynamically very stable, and its activation requires the use of high-energy substrates or electroreductive processes;^{7,8} however, the synthesis of lowenergy target molecules such as organic carbonates represents a promising alternative to overcome the thermodynamics. The cycloaddition of CO₂ to epoxides to produce five-membered cyclic carbonates (Scheme 1) is one of the few industrial synthetic processes that efficiently utilizes CO₂ as a raw material.9-11

Cyclic carbonates are widely used as electrolyte components in lithium batteries, polar aprotic solvents, and intermediates in the production of pharmaceuticals and fine chemicals.^{12–14} In terms of "green chemistry" and "atom economy" this process is

Scheme 1. Synthesis of Cyclic Carbonates from Epoxides and Carbon Dioxide

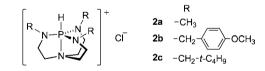


very attractive because $\rm CO_2$ can be incorporated into epoxides with no formation of side products. ¹⁵

In the past decades, numerous catalysts have been developed for this purpose. Quaternary ammonium and phosphonium salts or alkali metal halides (e.g., KI) are typically used as homogeneous catalysts. Other homogeneous catalytic systems have also been reported to be effective in the production of cyclic carbonates.^{16–18} Recent examples include ZnBr₂(pyridine)₂,¹⁹ salen complexes such as Cr-salen-Cl/ base,²⁰ ionic liquids such as imidazolium salts,²¹ and polyfluoroalkyl phosphonium iodides.²² However, in most of these cases, additives and/or cocatalysts as well as organic solvents are often needed. In addition, unsatisfactory activities, harsh reaction conditions, and the presence of toxic metals are still drawbacks that need to be overcome. Hence, the design of novel, metal-free catalysts with enhanced properties still remains to be developed toward effective CO₂ conversion.

The azaphosphatranes, which are the acidic counterparts of the well-known proazaphosphatrane superbases (also named Verkade's superbases)²³ possess several interesting features as potential catalysts for this reaction related to their charge, the relative ease and modular character of their syntheses, and their robustness (Chart 1). They contain a phosphorus atom, which

Chart 1. Structure of the Azaphosphatranes 2a-c



is stabilized through proton-induced chelation by the tertiary nitrogen, rendering the phosphorus atom five-coordinate.²⁴ The presence of the free anion is helpful in a large number of catalytic processes,²⁵ but it is the structure of the cation, with the very stable partially charged proton ensconced in a large tunable lipophilic pocket along with the presence of several tertiary nitrogen atoms within the molecule, that makes this class of catalysts very interesting, particularly for the CO₂ activation reaction. A few synthetic applications of these molecules have been reported by Verkade's group.^{26,27}

Received: February 26, 2013 Published: March 25, 2013



Recently, we reported the first use of these protonated phosphonium moieties as highly active and robust phase transfer catalysts.²⁸

In this contribution, we report on their activity as organocatalysts for cyclic carbonate synthesis from CO_2 and epoxides. We show that they are indeed efficient single-component, metal-free catalysts for this reaction, which display high stability and productivity over several days of reaction. We considered three azaphosphatranes with various electronic and steric properties, with CI^- as counteranion, to explore the influence of the structural features on the catalytic behavior.

Methyl (2a), p-methoxybenzyl (2b), and neo-pentyl (2c) azaphosphatrane derivatives (Chart 1) were prepared in a twostep synthesis, which involved first a triple reductive alkylation of the appropriate aldehyde on the tris-(2-aminoethyl)amine followed by reaction with $PCl(NMe_2)_2$ (Scheme S1 in Supporting Information [SI]).^{29,30} The effect of the catalyst structure on the catalytic performance was first investigated in detail using the coupling of styrene oxide (SO) with CO_2 to produce styrene carbonate (SC) as a model reaction, and we especially focused our attention on their initial activity. Given the long-term goal of producing low-pressure CO₂ activation catalysts, we initially chose to work under pressures of CO₂ close to atmospheric pressure with a catalyst loading of 1 mol %. Finally, to achieve significant and differentiable conversions at this low CO₂ pressure in useful time frames, the reaction was run at 100 °C.

The reaction of SO with CO_2 catalyzed by the methylsubstituted azaphosphatrane **2a** led to low carbonate yield (11%), and the conversion stopped after a few hours (Figure 1,

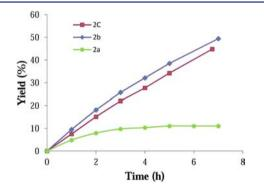


Figure 1. Initial kinetic profile of the catalytic coupling reactions of SO with CO₂. Conditions: SO (5.0 mmol), 2a-c (0.05 mmol), CO₂ (1 atm), toluene (1 mL), 100 °C. Yields were determined by ¹H NMR using 2,4-dibromomesitylene (1.0 mmol) as an internal standard.

curve 2a). The ³¹P NMR spectra analysis of the crude mixture (Figures S1 and S4 in SI) showed, in addition to the catalyst signal at -11.0 ppm, the presence of two downfield signals at 7.3 and 5.6 ppm, suggesting some catalyst degradation which may originate from the insertion of CO₂ into the P–N bond, as previously reported for aminophosphane derivatives^{31a} and also observed with CS₂.^{31b,c}

This result prompted us to investigate more sterically congested azaphosphatranes, hypothesizing that steric protection of the P–H site would improve catalyst stability under our reaction conditions. As expected, bulky *p*-methoxybenzyl (**2b**) and *neo*-pentyl (**2c**) azaphosphatranes gave satisfactory results with 50% yields after 7 h (Figure 1, curves b and c). The ³¹P NMR spectra analyses of the crude mixtures issued from the runs with **2b** and **2c** each showed only the initial catalyst's P–H

resonance at -12 and 2.1 ppm, respectively (Figures S5 and S6 in SI), supporting our assumption which connects their stability to the bulkiness around the N–P–H bonds (vide infra).

A second series of reactions was carried out with **2b** and **2c** under solvent-free conditions and a much higher substrate-tocatalyst ratio (1000:1) for a much longer period. The progress of each reaction was monitored by ¹H NMR analysis of aliquots taken every 24 h. After each 24-h period, an appropriate amount of SO was added to bring the substrate-to-catalyst ratio back up to 1000. A marked difference between **2b** and **2c** was clearly evidenced (Figure 2). The *p*-methoxybenzyl-substituted

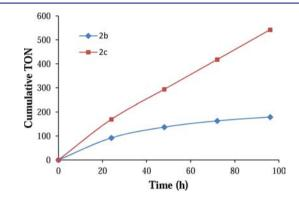


Figure 2. Effect of the azaphosphatrane substitution on catalyst stability. Conditions: SO (50.0 mmol), **2b** or **2c** (0.05 mmol), CO_2 (1 atm), 100 °C. TON were determined by ¹H NMR spectroscopy using 2,4-dibromomesitylene (2.0 mmol) as an internal standard.

azaphosphatrane **2b** was initially active, but this activity decreased over the four-day test. The *neo*-pentyl-substituted catalyst **2c** showed an almost constant reactivity through the four-day experiment. After this period the crude reaction mixtures were analyzed by ³¹P NMR spectroscopy. With **2b** several downfield signals, in addition to that of **2b**, were observed, whereas the spectrum with catalyst **2c** remained very clean (Figures S7 and S8 in SI).

Again, higher steric hindrance around the N–P–H core correlates with catalyst stability, after CO_2 insertion into the P– N bond. Further experiments showed that at lower temperature (80 °C) **2b** can also perform as a stable and productive catalyst (Figure 3). In order to produce significant turnovers at 80 °C, more reactive substrates (i.e., epichlorohydrin and glycidyl

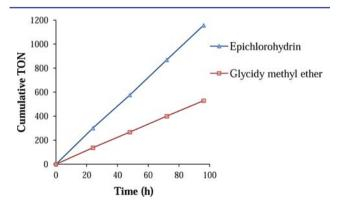
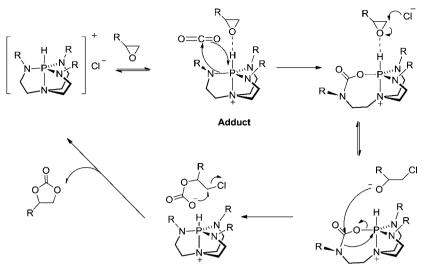


Figure 3. Activity of *p*-methoxybenzyl azaphosphatrane (**2b**) at 80 °C. Conditions: epoxide (50.0 mmol), **2b** (0.05 mmol), CO_2 (1 atm), 80 °C. TON were determined by ¹H NMR spectroscopy using 2,4-dibromomesitylene (2.0 mmol) as an internal standard.

Scheme 2. Proposed Mechanism for Cyclic Carbonates Synthesis Catalyzed by Azaphosphatrane Derivatives



methyl ether) were used. In this manner, **2b** produced high TON in a very steady fashion over several days (Figure 3), arriving at more than 1000 turnovers for epichlorohydrin after four days.

Insight into the reaction mechanism was obtained from a series of kinetic studies. In order to determine the order with respect to catalyst, the reaction was carried out without solvent, under 1 bar of CO₂ at 100 °C, and with four different catalyst loadings between 0.25 to 1.50 mol %. Normal first-order dependence on epoxide was observed over 5 h of reaction (Figure S9 in SI), and comparison of the observed rate constants for the four experiments indicated a first-order reaction in catalyst (Figure S10 in SI). Rates were also determined for a series of runs under varying concentrations of CO₂ and N₂ (10, 20, 50 and 100%) (Table S1 in SI). A first-order dependence on CO₂ was observed (Table S2 in SI). This is consistent with a rate-determining step involving both catalyst, epoxide, and CO₂.

Given these observations and literature precedents,^{32,33} we propose the mechanism illustrated in Scheme 2. SO first forms an adduct with the catalyst through oxygen via a hydrogen bond to the phosphonium cation. A tricyclic phosphorylcarbamate structure is then obtained by insertion of CO₂ into the P-N bond. This species is highly reactive and very sensitive to hydrolysis and can lead to degradation as mainly observed with 2a.^{31a} The bulkier substituents in 2b and 2c act as protecting groups avoiding degradation. For this scheme, the observed first-order rate dependences on catalyst, CO2, and SO seem to indicate that the formation of the adduct is in rapid equilibrium with free azaphosphatrane and SO and that the CO₂ activation step is rate determining. The reaction proceeds to product by the nucleophilic attack of the chloride at the secondary carbon of the epoxide and subsequent attack of the resultant alkoxide moiety on the activated carbon dioxide. The proximity of the two activated moieties might also suggest that these steps are concerted. Subsequent ring-closure would form the cyclic carbonate and regenerate the azaphosphatrane catalyst.

To conclude, this work features the use of azaphosphatranes as tunable alternatives to quaternary ammonium and/or phosphonium catalysts. It has been shown that they can exhibit high catalytic activity toward the formation of cyclic carbonates. The effect of azaphosphatrane substitution on catalytic activity was particularly investigated, and it was found that the bulkier *neo*-pentyl azaphosphatrane derivative **2c** was the most stable and active species. Detailed kinetic studies allowed us to propose a mechanism which implies both epoxide, catalyst, and CO_2 in the rate-determining step. The strong structure/activity correlation opens the route for the design of advanced catalysts. We plan to fully explore different aspects of this dependence including the introduction of chiral auxiliary and the construction of molecular cages around the P–H sites.³⁰

ASSOCIATED CONTENT

Supporting Information

Catalytic procedures, protocol for the determination of isolated yield, ³¹P NMR spectra of catalysts (**2a–2c**) before and after cycloaddition of CO₂ to styrene oxide after 7 h (1 mol %) and 96 h (0.1 mol %) of reaction, and kinetics analysis showing first-order dependence on epoxide, catalyst, and CO₂ concentrations. This material is available free of charge via the Internet at http://pubs.acs.org.

AUTHOR INFORMATION

Corresponding Author

Alexandre.Martinez@ens-lyon.fr (A.M.); Veronique.Dufaud@ univ-lyon1.fr (V.D.).

Notes

The authors declare no competing financial interest.

ACKNOWLEDGMENTS

B.C. and L.J. thank the French Ministry of Research (Project ANR-2010JCJC 7111 [(Sup)₃Base]) for financial support.

REFERENCES

- (1) Song, C. Catal. Today 2006, 115, 2.
- (2) Omae, I. Catal. Today 2006, 115, 33.

(3) Halmann, M. M. Chemical Fixation of Carbon Dioxide: Methods for Recycling CO₂ into Useful Products; CRC Press, Inc.: Boca Raton, 1993.

(4) Sakakura, T.; Choi, J.-C.; Yasuda, H. Chem. Rev. 2007, 107, 2365.
(5) Aresta, M., Ed. Carbon Dioxide as Chemical Feedstock; Wiley-

VCH: Weinheim, 2010. (6) Martin, R.; Kleij, A. W. ChemSusChem 2011, 4, 1259.

(7) Sakakura, T.; Choi, J.-C.; Yasuda, H. Chem. Rev. 2007, 107, 2365.

/) Sakakula, 1., Chol, J.-C., Tasuda, 11. Chem. Rev. 2007, 107, 2505.

- (8) Jessop, P.; Ikariya, T.; Noyori, R. Chem. Rev. 1995, 95, 259.
- (9) North, M.; Pasquale, R.; Young, C. Green Chem. 2010, 12, 1514.
- (10) Bruckmeier, C.; Rieger, B.; Herrmann, W. A.; Kühn, F. E. Angew. Chem., Int. Ed. 2011, 50, 8510.
- (11) Darensbourg, D. J. Chem. Rev. 2007, 107, 2388.
- (12) Schäffner, B.; Schäffner, F.; Verevkin, S. P.; Börner, A. Chem. Rev. 2010, 110, 4554.
- (13) Shaikh, A. A. G.; Sivaram, S. Chem. Rev. 1996, 96, 951.
- (14) Clements, J. H. Ind. Eng. Chem. Res. 2003, 42, 663.
- (15) Du, Y.; Cai, F.; Kong, D. L.; He, L. N. Green Chem. 2005, 7, 518.
- (16) Klaus, S.; Lehenmeier, M. W.; Anderson, C. E.; Rieger, B. Coord. Chem. Rev. 2011, 255, 1460.
- (17) Darensbourg, D. J.; Holtcamp, M. W. Coord. Chem. Rev. 1996, 153, 155.
- (18) Decortes, A.; Castilla, A. M.; Kleij, A. W. Angew. Chem., Int. Ed. 2010, 49, 9822.
- (19) Kim, H. S.; Kim, J. J.; Lee, B. G.; Jung, O. S.; Jang, H. G.; Kang, S. O. Angew. Chem., Int. Ed. **2000**, 39, 4096.
- (20) Alvaro, M.; Baleizao, C.; Das, D.; Carbonell, E.; García, H. J. Catal. 2004, 228, 254.
- (21) Kawanami, H.; Sasaki, A.; Matsui, K.; Ikushima, Y. Chem. Commun. 2003, 896.
- (22) He, L.-N.; Yasuda, H.; Sakakura, T. Green Chem. 2003, 5, 92.
- (23) (a) Lensink, S. K. X.; Verkade, J. G. J. Am. Chem. Soc. 1989, 111, 3478. (b) Kisanga, P. B.; Verkade, J. G.; Schwesinger, R. J. Org. Chem. 2000, 65, 5431. For a review see: (c) Verkade, J. G.; Kisanga, P. Tetrahedron 2003, 59, 7819 and references therein. For more recent examples see: (d) Chintareddy, V. R.; Wadhwa, K.; Verkade, J. G. J. Org. Chem. 2009, 74, 8118. (e) Wadhwa, K.; Chintareddy, V. R.; Verkade, J. G. J. Org. Chem. 2009, 74, 6681. (f) Wadhwa, K.; Verkade, J. G. J. Org. Chem. 2009, 74, 5683. (g) Wadhwa, K.; Verkade, J. G. J. Org. Chem. 2009, 74, 4368. (h) Urgaonkar, S.; Verkade, J. G. Org. Chem. 2005, 7, 3319. (i) Su, W.; McLeod, D.; Verkade, J. G. J. Org. Chem. 2010, 75, 5308. (k) Chintareddy, V. R.; Ellern, A.; Verkade, J. G. J. Org. Chem. 2010, 75, 7166.
- (24) Verkade, J. G. Five-Coordinate and Quasi-Five-Coordinate Phosphorus; ACS Symposium Series 486; 1992; Chapter 5, p 64.
- (25) (a) Maitlis, P. M.; Haynes, A.; James, B. R.; Catellani, M.; Chiusoli, G. P. *Dalton Trans.* **2004**, *21*, 3409. (b) More, P. G.; Dalave, N. V.; Lawand, A. S.; Nalawade, A. M. *J. Indian Chem. Soc.* **2007**, *84*, 394.
- (26) Liu, X.; Verkade, J. G. J. Org. Chem. 1999, 64, 4840.
- (27) Fetterly, B. M.; Jana, N. K.; Verkade, J. G. *Tetrahedron* 2006, *62*, 440.
- (28) Dimitrov-Raytchev, P.; Dutasta, J.-P.; Martinez, A. ChemCatChem 2012, 4, 2045.
- (29) Kisanga, P. B.; Verkade, J. G. Tetrahedron 2001, 57, 467.
- (30) Dimitrov-Raytchev, P.; Martinez, A.; Gornitzka, H.; Dutasta, J. P. J. Am. Chem. Soc. 2011, 133, 2157.
- (31) (a) Oertel, G.; Malz, H.; Holtschmidt, H. Chem. Ber. 1964, 97,
- 891. (b) Jensen, K. A.; Dahl, O. Acta Chem. Scand. 1970, 24, 1179.
- (c) Pudovik, M. A.; Kibardina, L. K.; Aleksandrova, I. A.; Khairullin, V.
- K.; Pudovik, A. N. Zh. Obshch. khim. 1981, 51, 530.
- (32) Yang, Z.-Z.; He, L.-N.; Miao, C.-X.; Chanfreau, S. Adv. Synth. Catal. 2010, 352, 2233.
- (33) North, M.; Pasquale, R. Angew. Chem., Int. Ed. 2009, 48, 2946.